Universal Network Zone System

specifications

The universal network zone system shall include copper/fiber uplinks and downlinks optimized for industrial Ethernet switches. System shall incorporate redundant power supplies and optional UPS and PoE power supply. The enclosure shall be UL 508A, UL Type 4/12/4X, IP66 rated and CE. A removable, pre-engineered back plate with DIN rails shall be incorporated in the enclosure. Pre-installed accessory side panels, fiber slack spool, and L rings shall be included for cable management. The door shall be secured with 3mm double bit or slotted latch drive feature. The door shall hinge on the right or left. Class 2 power circuits shall be pre-wired, labeled, and tested. A barrier shall be present to isolate IT personnel from high voltage power circuit.

technical information

Standards:	UL 508A Standard for Industrial Control Panels, UL Type 4/12 or 4X, IP66 Rated, CE
Dimensions:	<i>Z23U:</i> 36.0"H x 24.0"W x 11.7"D (914mm x 610mm x 297mm) <i>Z22U:</i> 24.0"H x 24.0"W x 11.7"D (610mm x 610mm x 297mm)
Color and material:	Enclosures: Gray, 14 gauge cold roll steel or 316 stainless steel Back panels: 14 gauge galvannealed steel or 304 stainless steel
Thermal analysis:	Validated to 40°C ambient outside of enclosure or 60°C maximum within enclosure at up to 95% (non-condensing) humidity
Installation:	Wall mount with optional outside-mount flange

key features and benefits

Switch ready solution:	Reduces time required for planning, designing, procurement, and installation, resulting in simpler specification and up to 75% faster implementation
Universal design:	Works with most DIN mount industrial Ethernet switches, providing design flexibility
Designed to accept customer supplied industrial switches:	Offer management and diagnostics from within IT and controls environments to optimize network traffic
Copper/fiber uplinks or patch field and copper/fiber connectivity:	Enables troubleshooting of network connections and verification of field terminations
Included redundant power supplies:	Minimize the risk of equipment failure for improved network reliability
Optional UPS:	Prevents rebooting of switch and loss of network during power outages
Optional PoE:	Provides 48Vdc power to the switch for PoE devices to simplify PoE capable deployments and save money on the purchase of PoE injectors
Isolation barrier:	Segregates higher line voltage from lower voltage switch for increased safety
Bonding provisions and grounding bar:	Ensure path to ground to protect personnel and equipment
Gland plate:	Allows quick and easy access to machine ingress points into enclosure
Detailed installation guide:	Provides easy, repeatable design instructions assuring consistency and saving time on the job-site

applications

The Panduit Universal Network Zone System is designed to rapidly deploy an industrial Ethernet network between the enterprise and plant floor. Copper/fiber connectivity and power features minimize engineering and installation time resulting in faster implementation. The Universal Network Zone System provides usability similar to IT switches for any customer owned industrial switch to be deployed on the plant floor. This ensures that management and control of the network does not impede effective network data usage. With UL Type 4/12/4X, IP66 rating and CE, the enclosures provide reliability and high performance, as an integral component of the end-to-end solution for Industrial Networks.



	Universal Networ	k Zone System
		part table on page 2
	24" x 24": Z22U See	part table on page 3
	Related Products	
	PanZone [®] NEMA	
	Compression Fitt	ings
	Cable diameters	
	0.115" – 0.250":	PZNF1
	<i>Cable diameters</i> 0.230" – 0.395":	P7NF2
	Cable diameters	PZNF2
	0.170" – 0.450":	PZNF3
	Drain kit:	PZNDVK
- 1	IndustrialNet [™] Tλ	
		to connectors
	Category 6	
_	UTP bulkhead connector:	IAEBH6
	Category 6	IALDI IO
-	STP bulkhead	
	connector:	IAEBH6S
- 1	Fiber Uplink Acce	essories
	Surface mount	
_	fiber box:	CBXF6BL-AY
	LC OptiCam [®]	
-	connector:	FLCDMCXAQY
	LC connector	
-	module:	CMDJAQLCZBL
	LC OM3 patch co	rd:
		FX2ERLNLNSNM001
_	Opti-Core® Interlo	•
	Armored Cable:	
	DIN Rail Patching	Accessories
	IndustrialNet [™] 8-F	
	DIN Rail Mount C	
	Patch Panel:	CDPP8RG
_	IndustrialNet [™] 8-F DIN Rail Fiber Op	
	Enclosure:	FDME8RG
	Mini-Com [®] Single	
_	Port DIN Rail	
	Mount Adapter:	CADIN1IG [^]
-	Copper Connecti	vity
- 1	UTP patch cord:	
	UTP	
_	Mini-Com [®] Jack:	CJ688TGIW
	STP patch cord:	STP6X3IG
_	STP	
	Mini-Com® Jack:	CJS6X88TGY
_	TX6500™ Copper	Cable
	Category 6, UTP:	PUR6504BU-UY
-		
	^For standard colors Gray, replace IG in page	other than International
	cituy, replace id in p	

Gray, replace IG in part number with BL (Black), El (Electric Ivory), IW (Off White), or WH (White).

www.panduit.com/networkzone

Universal Network Zone System 24" x 36"

More options available at www.panduit.com/networkzone

Provided with Z23U Enclosures:



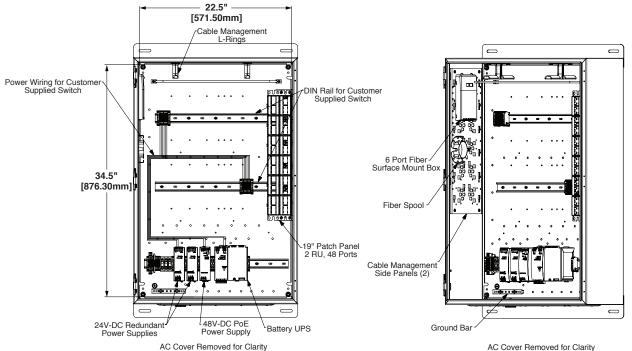
- · Downlink Port Connectivity sixteen Category 6 UTP jacks and patch cords
- Downlink Patch Field 19" 48-port patch panel (CPP48WBLY)
- Uplink Port Connectivity six LC adaptors, four LC OM3 patch cords
- Power Infrastructure redundant 91.2W 24Vdc power supplies with optional UPS, PoE
- Power Input 100 250 Vac single phase
- DIN Rail Mounting three 16.7" long DIN rails
- Cable Management 7" deep strain relief bar and adjustable ring managers
- · Isolation barrier to cover high voltage equipment on lower DIN rail
- One removable, machinable gland plate

Customer Supplied: accepts up to two user-defined industrial DIN mount switches with max dissipation of 42 watts at 24Vdc

Part Number	Enclosure Type	Power Options
Z23U-S24	4/12 Steel	Redundant power supplies
Z23U-624	4X 316 SS	Redundant power supplies
Z23U-S21	4/12 Steel	Redundant power supplies and battery based UPS
Z23U-621	4X 316 SS	Redundant power supplies and battery based UPS
Z23U-S26	4/12 Steel	Redundant power supplies, battery based UPS, 48Vdc power supply for PoE
Z23U-626	4X 316 SS	Redundant power supplies, battery based UPS, 48Vdc power supply for PoE

*For systems with STP Category 6A patch cords and jacks, add an "S" to the end of the part number, for example Z23U-S21 includes UTP copper connectivity, while Z23U-S21S includes STP copper connectivity.

Elevation Example: Z23U-S26



AC Cover Removed for Clarity Electrical Wiring Not Shown

Universal Network Zone System 24" x 24"

More options available at www.panduit.com/networkzone

Provided with Z22U Enclosures:



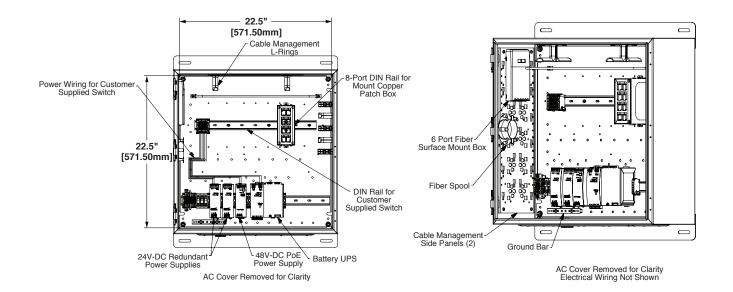
- Downlink Port Connectivity eight Category 6 UTP jacks and patch cords
- Downlink Patch Field one 8-port patch panel (CDPP8RG)
- · Uplink Port Connectivity six LC adaptors, two LC OM3 patch cords
- · Power Infrastructure redundant 91.2W 24Vdc power supplies with optional UPS, PoE
- Power Input 100 250 Vac single phase
- DIN Rail Mounting two 16.7" long DIN rails
- Cable Management 7" deep strain relief bar and adjustable ring managers
- · Isolation barrier to cover high voltage equipment on lower DIN rail
- One removable, machinable gland plate

Customer Supplied: accepts one user-defined industrial DIN mount switch with max dissipation of 42 watts at 24Vdc

Part Number	Enclosure Type	Power Options
Z22U-S14	4/12 Steel	Redundant power supplies
Z22U-614	4X 316 SS	Redundant power supplies
Z22U-S11	4/12 Steel	Redundant power supplies and battery based UPS
Z22U-611	4X 316 SS	Redundant power supplies and battery based UPS
Z22U-S16	4/12 Steel	Redundant power supplies, battery based UPS, 48Vdc power supply for PoE
Z22U-616	4X 316 SS	Redundant power supplies, battery based UPS, 48Vdc power supply for PoE

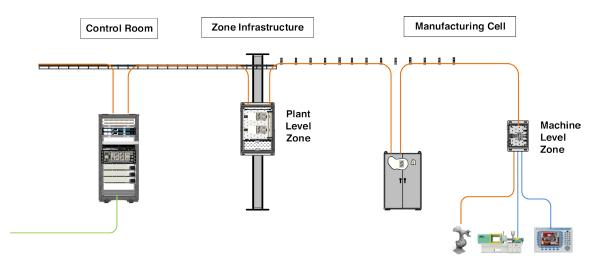
*For systems with STP Category 6A patch cords and jacks, add an "S" to the end of the part number, for example Z22U-S11 includes UTP copper connectivity, while Z22U-S11S includes STP copper connectivity.

Elevation Example: Z22U-S16



Deploying Zone Network Topology

The Panduit® building block architecture for industrial networks is a highly effective way to deploy industrial Ethernet solutions in a plant floor environment. Panduit's network zone systems building block helps to deploy industrial switches and provide a platform to improve manageability, localize network traffic, and limit Layer 2 broadcast domains[‡]. The network zone systems allow all cables within a cell/area zone to be managed and patched within a single enclosure. By using a zone cabling architecture, network cabling becomes easier to locate, manage, and maintain because each additional device is routed within the same pathways and enclosure. Managed cabling decreases the number of home runs throughout a facility and reduces abandoned cable in plenum spaces, to make the workplace run more efficiently and safely.



Following a zone topology with the Panduit building block architecture creates a highly scalable and flexible network deployment.

‡ For additional reference see the Panduit Popular Configuration Drawing "Overview of Industrial Switch Deployment" PCD0001.

WORLDWIDE SUBSIDIARIES AND SALES OFFICES

Phone: 800.777.3300

PANDUIT US/CANADA PANDUIT EUROPE LTD. London, UK Phone: 44.20.8601.7200

PANDUIT SINGAPORE PTE. LTD. Republic of Singapore Phone: 65.6305.7575

PANDUIT JAPAN Tokyo, Japan Phone: 81.3.6863.6000

PANDUIT LATIN AMERICA Guadalaiara, Mexico Phone: 52.33.3777.6000

PANDUIT AUSTRALIA PTY. LTD. Victoria, Australia Phone: 61.3.9794.9020

For a copy of Panduit product warranties, log on to www.panduit.com/warranty



Visit us at www.panduit.com/networkzone

iai@panduit.com

©2017 Panduit Corp. ALL RIGHTS RESERVED. ZCSP25--WW-ENG 5/2017